



ENROLLMENT GUIDE

A National Rebate Incentive Program for ASA participants from Home Depot

- Enroll to receive a potential semiannual rebate on all qualifying pretax purchases*
- Participating members with semiannual net purchases of over \$12,500 will receive a 2% rebate*
- Convenient payment options –
 register credit cards, debit cards,
 checking accounts, p-cards, Pro
 Purchase Cards, & The Home Depot
 Accounts to get credit for spend
- Rebate payments issued within 60 days of the end of each half of the year
- Sign up and start saving, visit homedepot.com/c/pro_xtra



For assistance call 800-525-5000

With membership in ProXtra, you get access to benefits tailored specifically for Pros: exclusive savings, dedicated service, job-lot quantities, volume pricing, same-day delivery, and more. It's our way of showing how much we understand your needs and value your business.

Thanks,

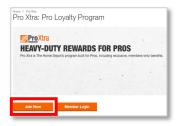


*Accounts must be registered/enrolled through the website above and have the ASA specific agreement code assigned to receive rebate credit.
*Minimum rebate period spend of \$12,500 required to receive a rebate from Home Depot. Rebates from Home Depot under \$1000 may be via Home Depot gift card. Registration instructions to follow. The storage of account information by The Home Depot will be done in accordance with the PCI Data Security Standard (PCI DSS), which is a multifaceted security standard that includes, but is not limited to, requirements for security management, policies, procedures, network architecture, software design and other critical protective measures. This comprehensive standard is intended to help organizations proactively protect customer account data.



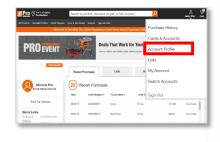
ENROLLMENT STEPS

SUBCONTRACTORS
Register for ProXtra with Home Depot to take advantage of the partnership with American Subcontractors Association



Create an Account C Back Email Address Plassword Show Zip Code Phone Weetly my mobile in ambair vis toot message or phone call Weetly my mobile in ambair vis toot message or phone call Weetly my mobile in ambair vis toot message or phone call Note: The Account of the Code in South Programme Too exclusive morter broadts and saving to Pole, and C is the to put. Note:

Create a Pro Account Create a Pro Account Create a Pro Account The base his home Demandary and then fine. Company and the fine. Company and the fine. The base his home Demandary and then fine. The base his home Demandary and then fine. The fine his home demandary and the fine. The



1. SIGN UP

Go to Homedepot.com/c/Pro_Xtra and click "Join Now"

2. CREATE ACCOUNT

Complete required fields and check box for "Yes, enroll me in the Pro Xtra loyalty program", then click "Next"

3. COMPLETE REGISTRATION

Enter in your company information into the required fields, select your Business or Trade type, and click "Register for Pro Xtra"

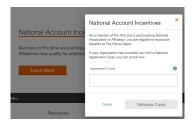
4. ACCESS ACCOUNT PROFILE

Click the drop down menu in the top right of the page and select "Account Profile"



5. SCROLL TO PRICING

Scroll down the page and choose "Pricing"



6. SCROLL DOWN TO NATIONAL ACCOUNT INCENTIVES

Choose Learn More Then, enter in Agreement Code ASA. Hit validate code



7. ACCESS CARDS & ACCOUNTS

Click the drop-down menu in the top right of the page and select "Cards & Accounts"



8. ADD CREDIT CARD

Click "Add Card"
Then input information
to add card for tracking
of spend under the
program



For any questions, call 800-525-5000 or visit homedepot.com/c/pro_xtra

*Accounts must be registered/enrolled through the website above and have the ASA specific agreement code assigned to receive rebate credit. Minimum rebate period spend of \$12,500 required to receive a rebate from Home Depot. Rebates from Home Depot under \$1000 may be via Home Depot gift card. The storage of account information by The Home Depot will be done in accordance with the PCI Data Security Standard (PCI DSS), which is a multifaceted security standard that includes, but is not limited to, requirements for security management, policies, procedures, network architecture, software design and other critical protective measures. This comprehensive standard is intended to help organizations proactively protect customer account data.



OPTIONAL BULK UPLOAD ENROLLMENT STEPS

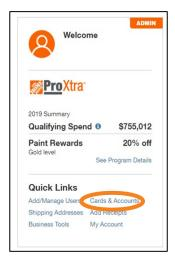
Bulk upload of credit card numbers to an existing ProXtra account



1. LOG INTO YOUR ACCOUNT FROM HOMEDEPOT.COM



3. GO TO CREDIT CARDS TAB AND CLICK ON BULK ADD CARDS



2. GO TO CARDS AND ACCOUNT PAGE IN THE QUICK LINKS



4. FILL IN INFORMATION
ON POP UP WINDOW
AND ENTER CARD FILE/
NUMBERS*



For any questions, call 866-333-3551 or visit homedepot.com/c/pro_xtra

* - If the card is already on the account, once the upload is done it will show that a card failed. But it will not prevent the other cards from successfully uploading.